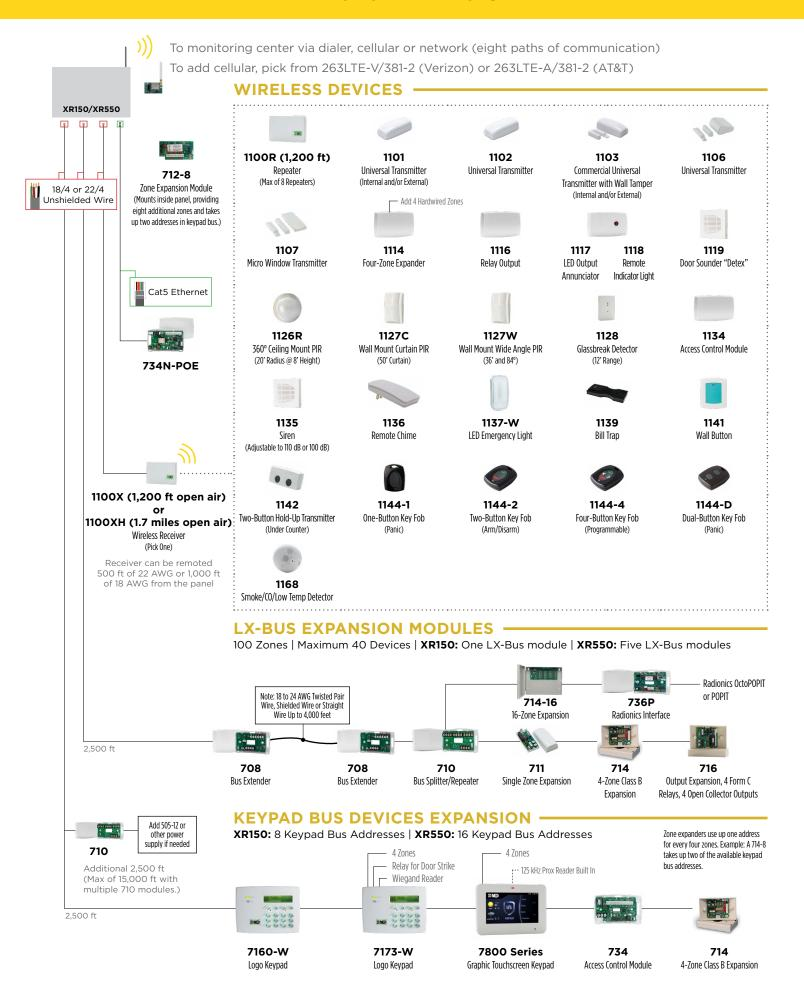
XR SYSTEM DESIGN GUIDE

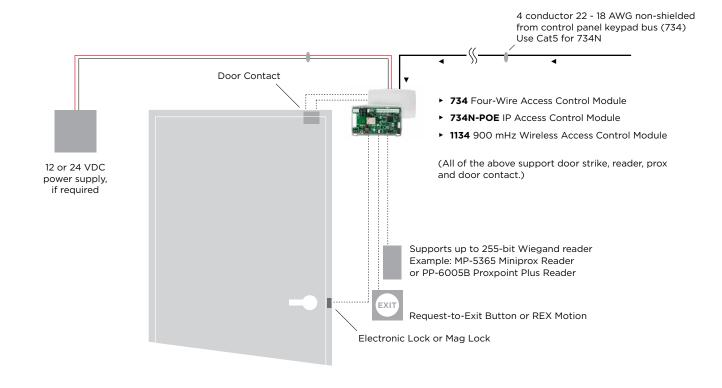


XR SYSTEM DESIGN

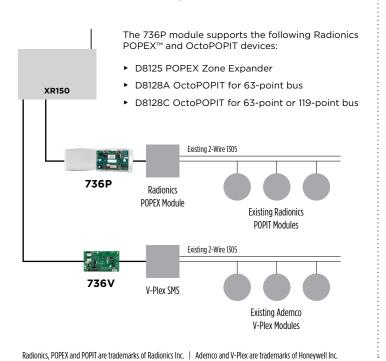


XR SYSTEM APPLICATIONS

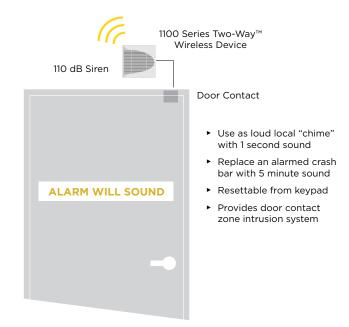
ADD A DOOR OF ACCESS CONTROL



736P RADIONICS™/POPIT™ MODULE OR 736V ADEMCO™/V-PLEX™ MODULE



1119 WIRELESS SOUNDER & ZONE




PANEL SPECIFICATIONS -

	XR150	XR550
Total Number of Zones	142	574
Number of Possible Hardwired Zones	142	574
Number of Possible DMP Wireless Zones	100	500
Number of Areas	8	32
Event Buffer	12,000	12,000
Number of User Codes	10,000	10,000
Number of Door Access Points	8	96
Number of Supervised Keypads	8	16
Auxiliary Power	1.5 Amps	1.5 Amps
Switched 4-Wire Smoke Detector Power	Yes	Yes

KEYPAD FEATURES —

Model	Series	Zones	Normal Backlight	Internal Relay	Wiegand Input	Internal Prox	Compatible Panels
7060	Thinline	None	Green	No	No	No	XT & XR Series
7063	Thinline	None	Green	No	No	Yes	XT & XR Series
7070	Thinline	Four	Green	No	No	No	XT & XR Series
7073	Thinline	Four	Green	Yes	Yes	Yes	XT & XR Series
7160-W	Thinline	None	Green	No	No	No	XT & XR Series
7173-W	Thinline	Four	Green	Yes	Yes	Yes	XT & XR Series
7872	Touchscreen	Four	Blue	Yes	No	Yes	XT & XR Series
7873	Touchscreen	Four	Blue	Yes	Yes	Yes	XT & XR Series
9862	Touchscreen	None	Blue	No	No	Yes	All

MODEL NUMBER DESCRIPTION



*Encryption only available on XR550 panels. Note: Models ending in PCB indicate it is the PC board and power supply only, no cabinet.

CONTACT US

Visit DMP.com/Contact_Us for contact information and sales and training support maps.

Inside Sales

1-877-757-4367 InsideSales@DMP.com

Tech Support

1-888-436-7832 TechSupport@DMP.com

Customer Service

1-866-266-2826 CustomerService@DMP.com









